


.16 H

## Truck-mounted concrete pump BSF 39-4 Multi

Output up to 160 m<sup>3</sup>/h Delivery pressure up to 130 bar\*



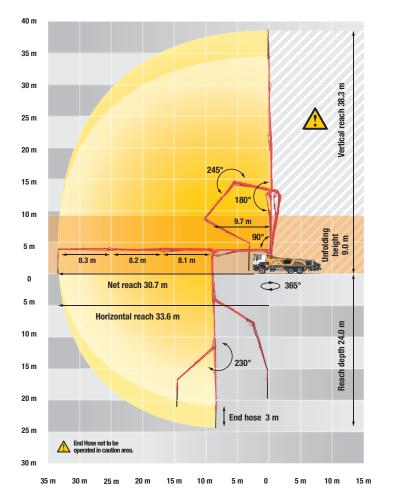
Note: Standard version. Dimensions and weights depend on truck, pump model and equipment. Dimensions in mm for MB-Arocs 3342. Illustrations show special equipment.

## Technical data

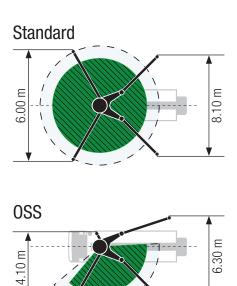
Boom M 39-	4 Multi		
Sections			4
Reach height		m	38.3
Horizontal	gross	m	33.6
reach	net	m	30.7
Reach depth max.		m	24.0
Unfolding height		m	9.0
End hose length		m	3
Folding system			Z
Delivery line			DN 125

Pump		BSF	.13 HPD	.16 H
Rod side	Output	m³/h	138	160
	Delivery pressure	bar	85	85
	Strokes	1/min.	26	31
Piston side	Output	m³/h	94	108
	Delivery pressure	bar	130	130
	Strokes	1/min.	18	21
	Delivery cylinder	Ø mm	230	230
	Stroke	mm	2100	2100

\*) Delivery line boom max. 85 bar. All data maximum theoretical.



## BSF 39-4 Multi Reach information diagram, Support



Support width based on center of support leg

## Delivery scope Standard Line

Agitator radio remote/on site controlled
Agitator safety switch off automatically, depending on pump application
Agitator safety switch off, RFID control with startup protection
Boom pedestal with detach option
Boom tray switch with alarm unit "boom not in boom cradle", RFID
Bracket for hammer and trowel
CAN-Bus system
Cardan shaft maintenance free
Central lubrication hopper, A-hinge and slew bearing
Chassis horn via remote control on hopper
Cleaning hose 10m incl. Bracket and spray nozzle
Compressed air connection rear side
Concrete hopper with agitator
Connection for filling water tank
Connections for hydraulic emergency supply (boom)
Container for sponge balls
Cooling unit integrated in support leg
Deck delivery line in standard quality

Delivery cylinder chrome-plated
Delivery line (1-layer)
Delivery note box, plastics
Diagnose interface
End hose 3.0 m DN 125 5,5"
Ergonic 2.0
Ergonic Pump System (EPS) incl. Ergonic Output Control (EOC)
Ergonomic water hose reel at riser pipe
Flushing water pump 160 I/min 25 bar
Fully extended support
Hand rail left and guardrail right
Hinged elbow with cleaning port
Hydraulic hose for replacement in hose pack
LED lighting hopper
LED lighting modul control box, left and right side
LED lighting of control points
LED lighting pump/water tank
Operating manual certified (1x paper, 1x CD-ROM), spare part list
Operation point at hopper for draining water pipe

ainting: 3-colored Putzmeister standard
atform non-skid
adio remote control with Ergonic Graphic Display GD-RC)
ubber collar on concrete hopper
afety eyebolt for maintenance at rotary head
etup frame screwed
oiling indicator hydraulic oil filter on RGD-RC isplay radio remote control)
pectacle wear plate DURO 22
blash guard, fixed
ainless step to platform right hand side
transfer tube switchover fast/slow
upport plates (4x)
wivel support plates
ol set incl. standard equipment
wing eye
ash-out port lid with slide pin
ater supply at hopper
ater tank 700 I with level indication
lear resistant delivery line elbow with extension on the sides

Putzmeister Concrete Pumps GmbH | P.O. Box 2152 | 72629 Aichtal | Tel. +49 7127 599-0 | Fax +49 7127 599-520 | pmw@putzmeister.com Right to make amendments reserved | © by Putzmeister | All rights reserved | Printed in Germany | 20 08